PA DOUBLE DOOR DETAIL ON INSULATED PANEL

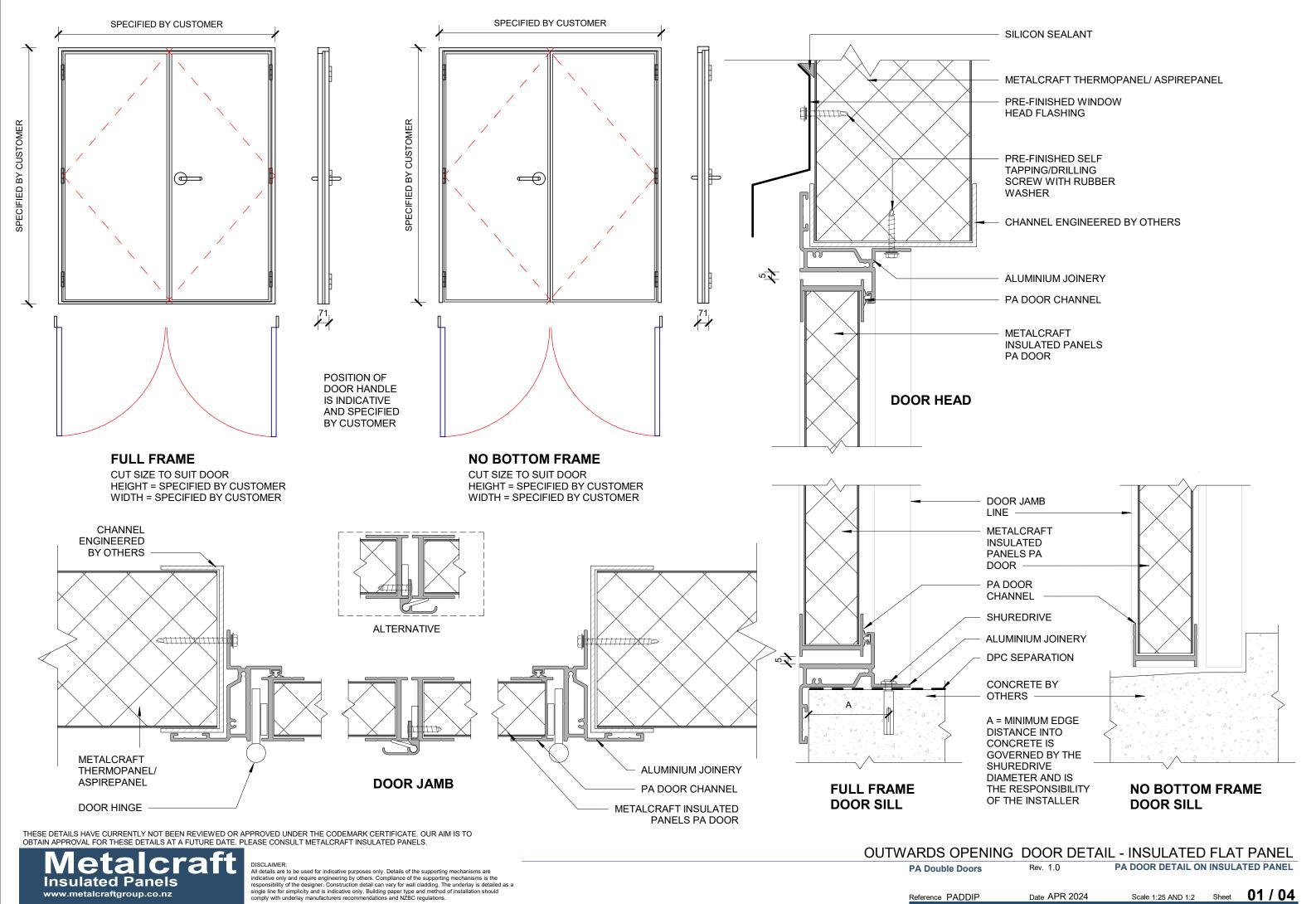
FOR SHEDS AND OUTBUILDINGS ONLY

<u>DETAIL LIST</u>		Revision	<u>Date</u>
00 / 04	COVER SHEET		
01 / 04	OUTWARDS OPENING DOOR DETAIL - INSULATED FLAT PANEL	1.0	APR 2024
02 / 04	OUTWARDS OPENING DOOR DETAIL - INSULATED TRAPEZOIDAL PANEL	1.0	APR 2024
03 / 04	INWARDS OPENING DOOR DETAIL - INSULATED FLAT PANEL	1.0	APR 2024
04 / 04	INWARDS OPENING DOOR DETAIL - INSULATED TRAPEZOIDAL PANEL	1.0	APR 2024

THESE DETAILS HAVE CURRENTLY NOT BEEN REVIEWED OR APPROVED UNDER THE CODEMARK CERTIFICATE. OUR AIM IS TO OBTAIN APPROVAL FOR THESE DETAILS AT A FUTURE DATE. PLEASE CONSULT METALCRAFT INSULATED PANELS.

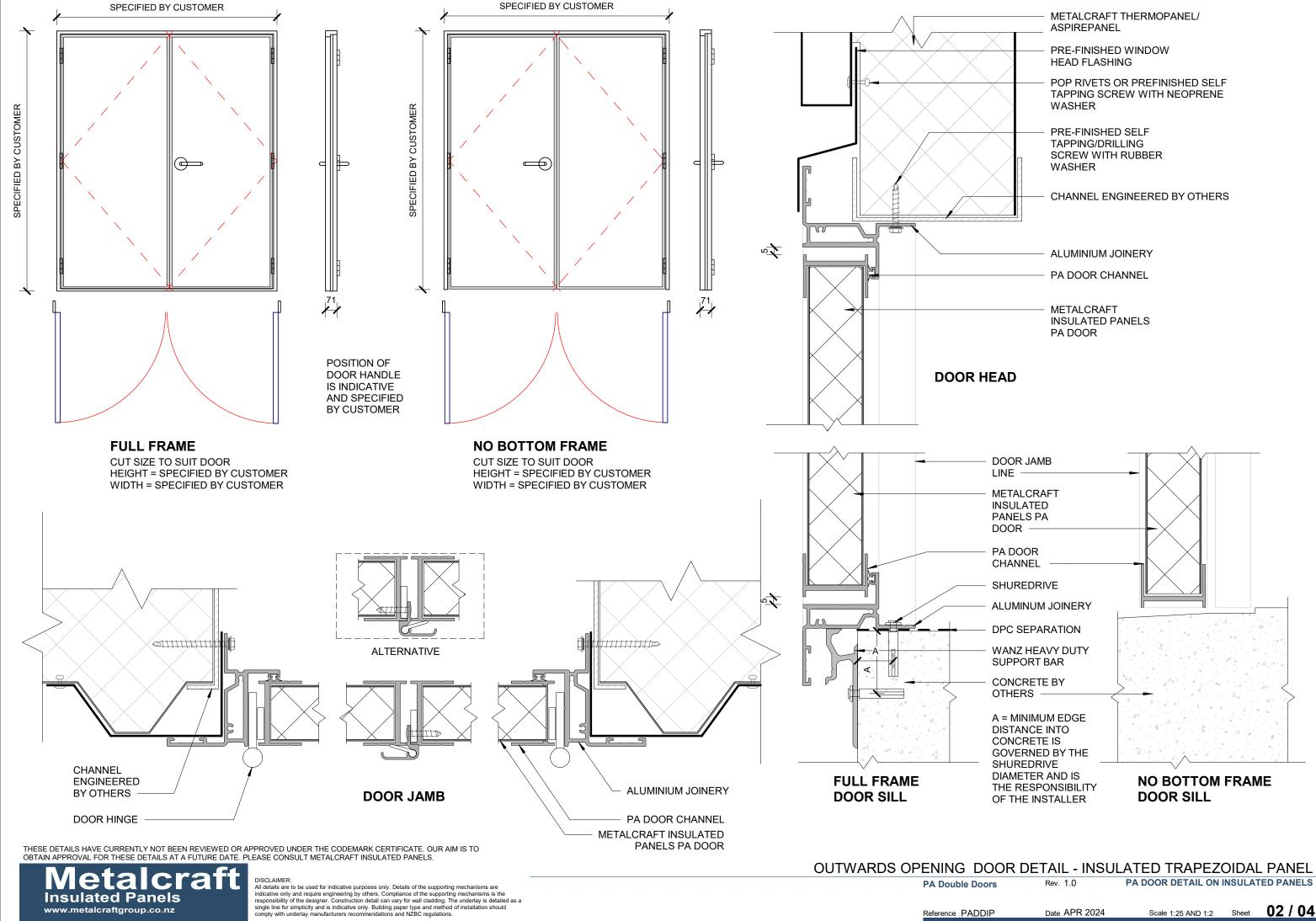




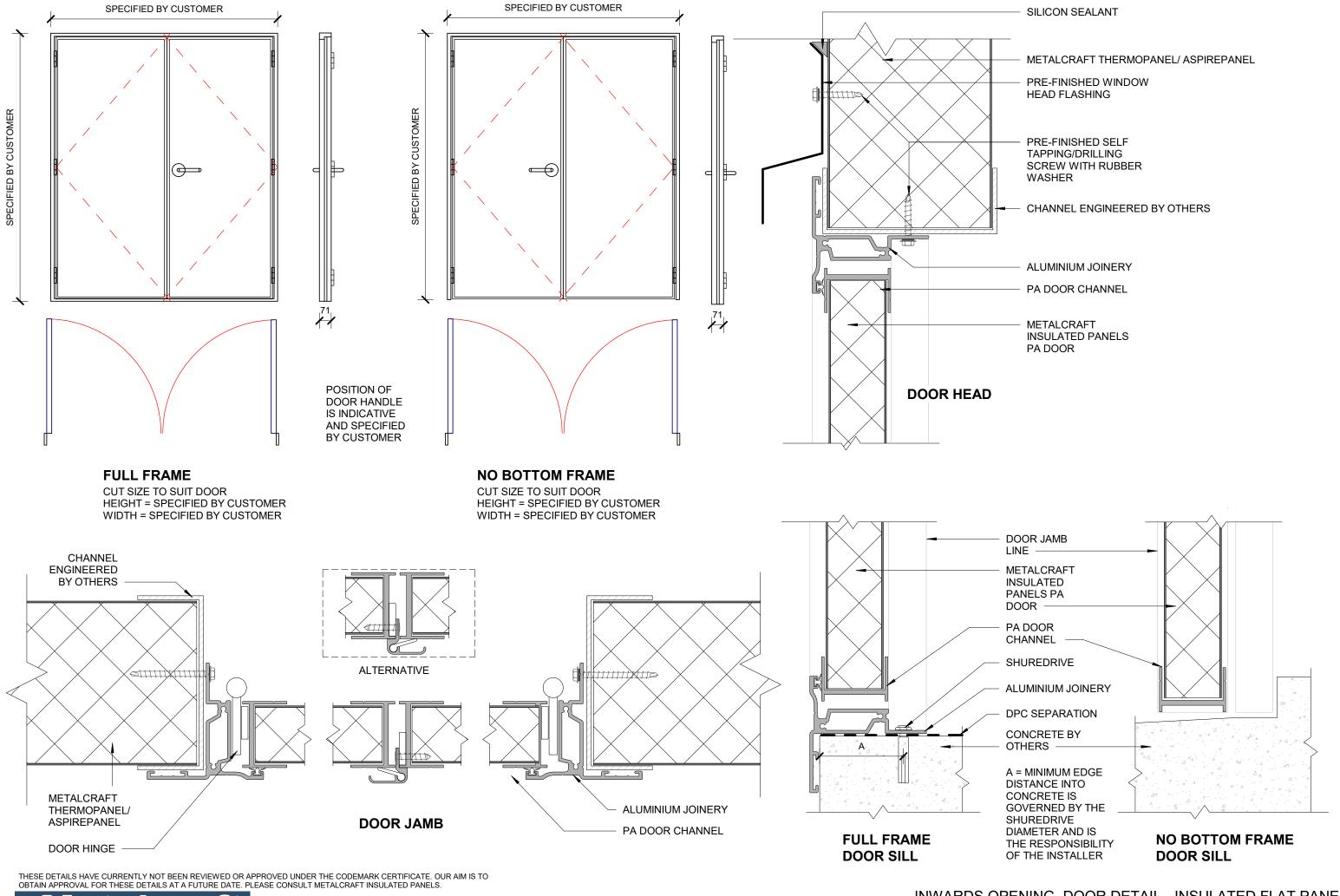


www.metalcraftgroup.co.nz

Scale 1:25 AND 1:2 Sheet **01 / 04** Reference PADDIP Date APR 2024



Scale 1:25 AND 1:2 Sheet 02 / 04 Reference PADDIP Date APR 2024



Insulated Panels www.metalcraftgroup.co.nz

DISCLAIMER:

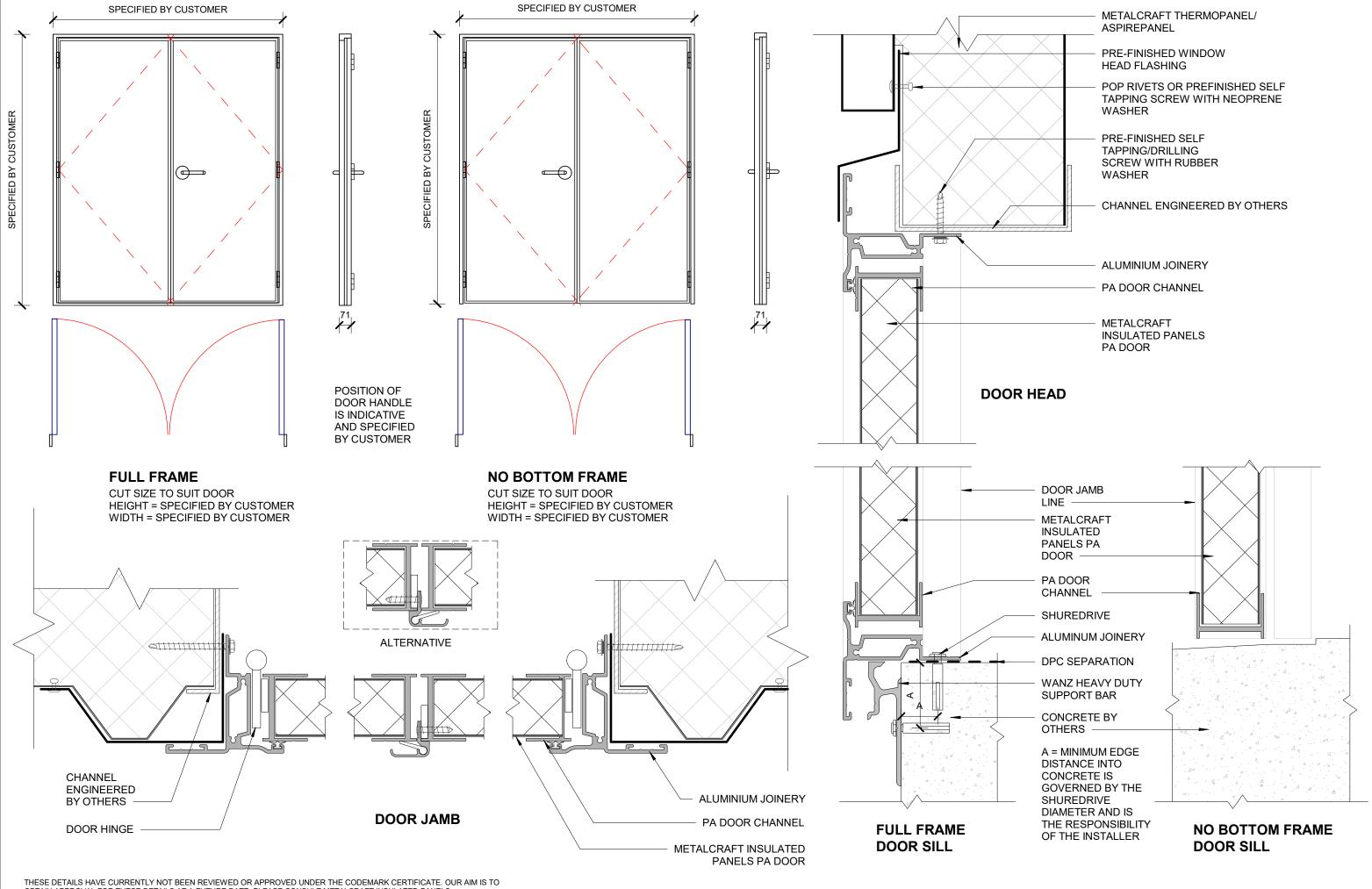
All details are to be used for indicative purposes only. Details of the supporting mechanisms are indicative only and require engineering by others. Compliance of the supporting mechanisms is the responsibility of the designer. Construction detail can vary for wall cladding. The underlay is detailed as a single line for simplicity and is indicative only. Building paper type and method of installation should comply with underlay manufacturers recommendations and NZBC regulations.

PA Double Doors

Rev. 1.0

PA DOOR DETAIL ON INSULATED PANELS

Scale 1:25 AND 1:2 Sheet 03 / 04 Reference PADDIP Date APR 2024



THESE DETAILS HAVE CURRENTLY NOT BEEN REVIEWED OR APPROVED UNDER THE CODEMARK CERTIFICATE. OUR AIM IS TO OBTAIN APPROVAL FOR THESE DETAILS AT A FUTURE DATE. PLEASE CONSULT METALCRAFT INSULATED PANELS.

Insulated Panels www.metalcraftgroup.co.nz

DISCLAIMER:

All details are to be used for indicative purposes only. Details of the supporting mechanisms are indicative only and require engineering by others. Compliance of the supporting mechanisms is the responsibility of the designer. Construction detail can vary for wall cladding. The underlay is detailed as a single line for simplicity and is indicative only. Building paper type and method of installation should comply with underlay manufacturers recommendations and NZBC regulations.

INWARDS OPENING DOOR DETAIL - INSULATED TRAPEZOIDAL PANEL

PA Double Doors

Rev. 1.0

PA DOOR DETAIL ON INSULATED PANELS

Reference PADDIP Date APR 2024

Scale 1:25 AND 1:2 Sheet **04 / 04**